

# **BlackRock**

May 2024

Unless otherwise stated, Performance, Portfolio Breakdowns and Net Asset information as at: 31-May-2024. All other data as at 12-Jun-2024.

This document is marketing material. For Investors in the UK. Investors should read the KIID/PRIIPs document and prospectus prior to investing, and should refer to the prospectus for the funds full list of risks.

### **FUND OVERVIEW**

- The Fund aims to maximise the return on your investment through a combination of capital growth and income on the Fund's assets and invest in a manner consistent with the principles of environmental, social and governance (ESG) investing.
- The Fund invests at least 70% of its total assets in the equity securities (e.g. shares) of companies incorporated or listed in the United Kingdom.
- The Fund's total assets will be invested in accordance with its ESG Policy as disclosed
  in the prospectus. For further details regarding the ESG characteristics please refer to
  the prospectus and the BlackRock website at www.blackrock.com/baselinescreens

## **RISK INDICATOR**

Lower Risk
Potentially Lower Rewards

Potentially Higher Rewards

1 2 3 4 5 6 7

**CAPITAL AT RISK:** The value of investments and the income from them can fall as well as rise and are not guaranteed. Investors may not get back the amount originally invested.

#### **KEY RISKS:**

- Shares in smaller companies typically trade in less volume and experience greater price variations than larger companies.
- Investment risk is concentrated in specific sectors, countries, currencies or companies.
   This means the Fund is more sensitive to any localised economic, market, political, sustainability-related or regulatory events.
- The value of equities and equity-related securities can be affected by daily stock market
  movements. Other influential factors include political, economic news, company
  earnings and significant corporate events.
- The Fund seeks to exclude companies engaging in certain activities inconsistent with ESG criteria. Investors should therefore make a personal ethical assessment of the Fund's ESG screening prior to investing in the Fund. Such ESG screening may adversely affect the value of the Fund's investments compared to a fund without such screening.
- Counterparty Risk: The insolvency of any institutions providing services such as safekeeping of assets or acting as counterparty to derivatives or other instruments, may expose the Fund to financial loss.
- Liquidity Risk: Lower liquidity means there are insufficient buyers or sellers to allow the Fund to sell or buy investments readily.

## **RATINGS**



### **KEY FACTS**

Constraint\*: FTSE All-Share Index

Asset Class: Equity

Fund Launch Date: 31-Dec-1985 Share Class Launch Date: 04-Oct-2012

**Share Class Currency :** GBP **Use of Income :** Distributing

Net Assets of Fund (M): 193.29 GBP

Morningstar Category: UK Large-Cap Equity

**SFDR Classification :** Article 8 **Domicile :** Luxembourg

ISIN: LU0827886036

Management Company: BlackRock

(Luxembourg) S.A.
\* or currency equivalent

### **FEES AND CHARGES**

**Annual Management Fee:** 0.75%

Ongoing Charge: 1.05%
Performance Fee: 0.00%

## **DEALING INFORMATION**

Minimum Initial Investment: 100,000 GBP \*

Settlement: Trade Date + 3 days

Dealing Frequency: Daily, forward pricing basis

\* or currency equivalent

## **PORTFOLIO CHARACTERISTICS**

Price to Book Ratio: 2.50x
Price to Earnings Ratio: 17.40x
Standard Deviation (3y): 14.23

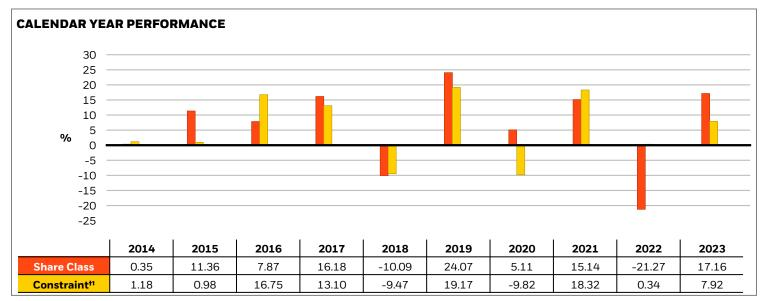
3y Beta: 1.03

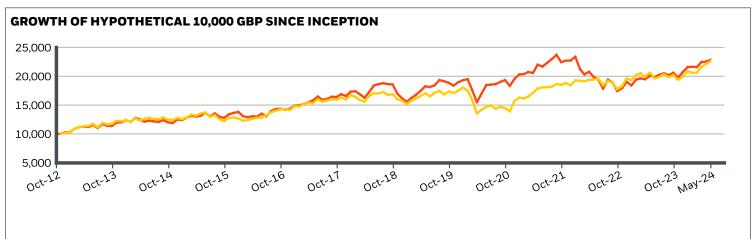
Number of Holdings: 41

## PORTFOLIO MANAGER(S)

Luke Chappell Samantha Brownlee

# **BlackRock**





| C | UMULATIVE & ANNUALISED PERFORMANCE |                |      |       |      |            |                     |      |                    |  |
|---|------------------------------------|----------------|------|-------|------|------------|---------------------|------|--------------------|--|
|   |                                    | CUMULATIVE (%) |      |       |      |            | ANNUALISED (% p.a.) |      |                    |  |
|   |                                    | 1m             | 3m   | 6m    | YTD  | <b>1</b> y | Зу                  | 5у   | Since<br>Inception |  |
|   | Share Class                        | 1.44           | 5.91 | 10.34 | 6.04 | 15.12      | 1.78                | 4.74 | 7.36               |  |
|   | Constraint <sup>†1</sup>           | 2.41           | 9.93 | 13.59 | 8.68 | 15.44      | 7.88                | 6.55 | 7.24               |  |

The figures shown relate to past performance. Past performance is not a reliable indicator of current or future performance and should not be the sole factor of consideration when selecting a product or strategy. Share Class and Benchmark performance displayed in GBP, hedged share class benchmark performance is displayed in GBP. Performance is shown on a Net Asset Value (NAV) basis, with gross income reinvested where applicable. The return of your investment may increase or decrease as a result of currency fluctuations if your investment is made in a currency other than that used in the past performance calculation. **Source:** BlackRock

Share Class

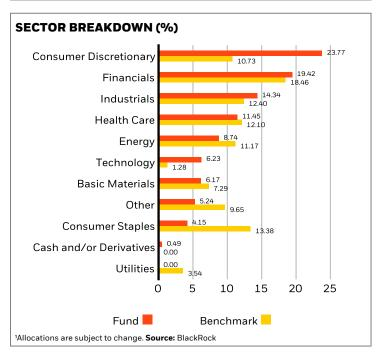
BGF United Kingdom FundClass D4 British Pound

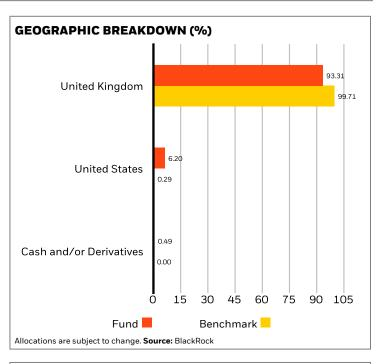
Constraint<sup>11</sup>

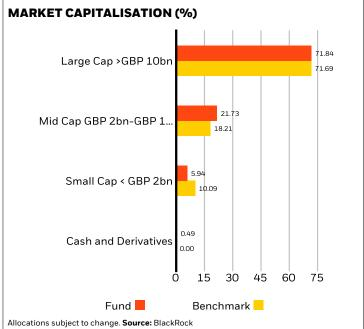
FTSE All-Share Index

# **BlackRock**

| TOP 10 HOLDINGS (%)             |        |
|---------------------------------|--------|
| ASTRAZENECA PLC                 | 9.56%  |
| RELX PLC                        | 7.00%  |
| SHELL PLC                       | 6.70%  |
| COMPASS GROUP PLC               | 5.38%  |
| 3I GROUP PLC                    | 5.18%  |
| LONDON STOCK EXCHANGE GROUP PLC | 4.96%  |
| NEXT PLC                        | 4.77%  |
| RIO TINTO PLC                   | 3.53%  |
| STANDARD CHARTERED PLC          | 3.35%  |
| HALMA PLC                       | 2.72%  |
| Total of Portfolio              | 53.15% |
| Holdings subject to change      |        |







# **BlackRock**

## **GLOSSARY**

**SFDR Classification: Article 8:** Products that promote environmental or social characteristics and promote good governance practices. **Article 9:** Products that have sustainable investments as an objective and follow good governance practices. **Other:** Products that do not meet the criteria to be classified as Article 8 or 9.

**Price to Earnings:** A valuation ratio of a company's current share price compared to its per-share earnings in the current forecast year, calculated as current share price divided by current earnings per share.

**Price to Book Ratio:** represents the ratio of the current closing price of the share to the latest quarter's book value per share.

### IMPORTANT INFORMATION:

'Negative weightings may result from specific circumstances (including timing differences between trade and settlement dates of securities purchased by the funds) and/or the use of certain financial instruments, including derivatives, which may be used to gain or reduce market exposure and/or risk management. Allocations are subject to change

The Morningstar Medalist RatingTM is the summary expression of Morningstar's forward-looking analysis of investment strategies using a rating scale of Gold, Silver, Bronze, Neutral, and Negative. The ratings indicate which investments Morningstar believes are likely to outperform a relevant index or peer group average on a risk-adjusted basis over time. Analysts assign three pillar ratings (People, Parent and Process) based on their qualitative assessment, subject to the oversight of the Analyst Rating Committee, and monitor and reevaluate them at least every 14 months. For more detailed information about these ratings and methodology, please go to global.morningstar.com/managerdisclosures. The ratings are not statements of fact, nor credit or risk ratings. The rating (i) should not be used as the sole basis in evaluating an investment product, (ii) involves unknown risks which may cause expectations not to occur or to differ from what was expected, (iii) are not guaranteed to be based on complete or accurate assumptions, (iv) involve the risk that the return target will not be met due to unforeseen changes in management, technology, economic development, interest rate development, operating and/or material costs, competitive pressure, supervisory law, exchange and tax rates, and/or changes in political and social conditions, and (v) should not be considered an offer or solicitation to buy or sell the investment product.

In the UK and Non-European Economic Area (EEA) countries: this is issued by BlackRock Investment Management (UK) Limited, authorised and regulated by the Financial Conduct Authority. Registered office: 12 Throgmorton Avenue, London, EC2N 2DL. Tel: + 44 (0)20 7743 3000. Registered in England and Wales No. 02020394. For your protection telephone calls are usually recorded. Please refer to the Financial Conduct Authority website for a list of authorised activities conducted by BlackRock.

**BGF Funds:** This document is marketing material. BlackRock Global Funds (BGF) is an open-ended investment company established and domiciled in Luxembourg which is available for sale in certain jurisdictions only. BGF is not available for sale in the U.S. or to U.S. persons. Product information concerning BGF should not be published in the U.S. BlackRock Investment Management (UK) Limited is the Principal Distributor of BGF and may terminate marketing at any time. In the UK subscriptions in BGF are valid only if made on the basis of the current Prospectus, the most recent financial reports and the Key Investor Information Document, and in EEA and Switzerland subscriptions in BGF are valid only if made on the basis of the current Prospectus, the most recent financial reports and the Packaged Retail and Insurance-based Investment Products Key Information Document (PRIIPs KID), which are available in the jurisdictions and local language where they are registered, these can be found at www.blackrock.com on the relevant product pages. Prospectuses, Key Investor Information Documents, PRIIPs KID and application forms may not be available to investors in certain jurisdictions where the Fund in question has not been authorised. Investors should understand all characteristics of the funds objective before investing. For information on investor rights and how to raise complaints please go to https://www.blackrock.com/corporate/compliance/investor-right available in in local language in registered jurisdictions.

Any research in this document has been procured and may have been acted on by BlackRock for its own purpose. The results of such research are being made available only incidentally. The views expressed do not constitute investment or any other advice and are subject to change. They do not necessarily reflect the views of any company in the BlackRock Group or any part thereof and no assurances are made as to their accuracy.

This document is for information purposes only and does not constitute an offer or invitation to anyone to invest in any BlackRock funds and has not been prepared in connection with any such offer.

© 2024 BlackRock, Inc. All Rights reserved. BLACKROCK, BLACKROCK SOLUTIONS and iSHARES are trademarks of BlackRock, Inc. or its subsidiaries in the United States and elsewhere. All other trademarks are those of their respective owners.