



Royal London GMAP Defensive Fund

M Acc GBP 31 May 2024

Fund objective

The Fund's investment objective is to achieve capital growth over the course of a market cycle, which should be considered as a period of 6-7 years, by investing at least 80% in other funds, known as collective investment schemes. The Fund aims to achieve a relatively low level of risk and return relative to the other funds in the Royal London Global Multi-Asset Portfolio (GMAP) range. The IA Mixed Investment 0-35% Shares sector and the Fund's custom composite benchmark are considered appropriate benchmarks for performance comparison.

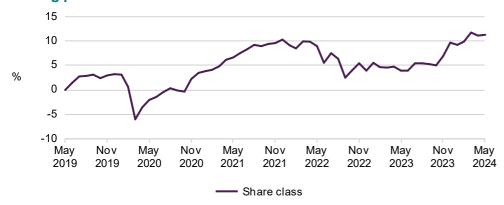
Cumulative performance %

Annualised % 3M 5Y 6M **1Y 3Y** 5Y 4.10 7.06 4.36 11.27 1.43 2.16 Share class 1.30 6.90 4.62 12.87 1.51 2.45 **Benchmark** 1.61 3.87 IA Sector 1.52 4.57 6.22 6.68 1.30 (2.11)(0.71)3 2 2 Quartile Rank

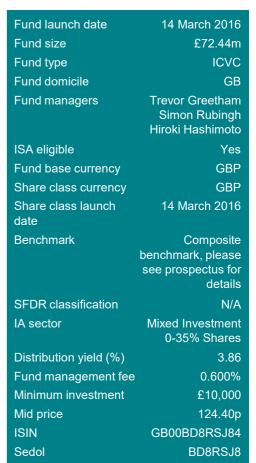
Year on year performance % (12 months to 31 May)

	31/05/2023 - 31/05/2024				31/05/2019 - 31/05/2020
Share class	7.06	(4.60)	2.18	8.86	(2.06)

Rolling performance



Past performance is not a guide to future performance. The value of investments and the income from them is not guaranteed and may go down as well as up and investors may not get back the amount originally invested. Fund performance is shown on a mid to mid price basis, net of fees and gross of taxes, with gross income reinvested unless otherwise stated. Benchmark performance is shown gross of fees and taxes. The impact of commissions, fees and other charges can be material on the performance of your investment.





and may not be a reliable indication of the future risk profile. The category shown may change over time. The lowest category does not mean 'risk free'.









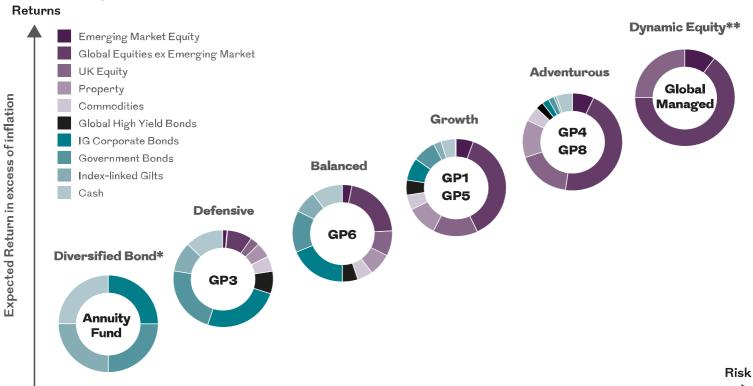
Asset split

	Fund %	Relative %	
Global High Yield	10.02	2.52	
Commodities	7.14	2.14	
Emerging Market	2.30	1.05	
Overseas Equities	9.12	0.98	
UK Equities	3.77	0.65	
Index Linked	10.01	0.01	
Credit	24.99	-0.01	
Property	4.02	-0.98	
Cash & Absolute Return	11.01	-1.48	
Gilts	17.62	-4.88	

Geographical breakdown

Fund %	Relative %	
3.70	3.70	
2.30	1.05	
0.74	0.74	
0.22	0.22	I
33.64	-0.99	
-1.12	-1.12	
10.98	-1.52	
49.54	-2.08	
	3.70 2.30 0.74 0.22 33.64 -1.12 10.98	2.30 1.05 0.74 0.74 0.22 0.22 33.64 -0.99 -1.12 -1.12 10.98 -1.52

RL GMAP range



Past performance is not a reliable indicator of future results.

For illustrative purposes - reflects Strategic Asset Allocation weightings, may vary in accordance with tactical asset allocation.

Our fund range is designed to span the risk return spectrum, with each fund aiming to maximise the long-term real return for its given level of risk through a broadly diversified portfolio of investments.

- * Fund name changed from Conservative to Diversified Bond on 15 March 2024
- ** Fund name changed from Dynamic to Dynamic Equity on 15 March 2024











Key concepts to understand

Bonds: Securities that represent an obligation to repay a debt, with interest. Investment grade bonds are high quality bonds that are viewed as being highly likely to make all scheduled payments of interest and principal. Low quality bonds carry higher risk but also typically pay higher rates of interest. Corporate bonds are those issued by companies to raise finance.

Capital growth: The rise in an investment's value over time.

Derivatives: A financial instrument whose price is dependent upon or derived from one or more underlying asset.

Efficient Portfolio Management (EPM) techniques: The Fund may engage in EPM techniques including holdings of derivative instruments. The use of these instruments may expose the Fund to volatile investment returns and increase the volatility of the net asset value of the Fund. EPM techniques may involve the Fund entering into transactions with counterparties where there may be a risk of counterparty default. The Fund's ability to use EPM strategies may be limited by market conditions, regulatory limits and tax considerations.

Money market instruments: Investments that pay interest, have a short duration and are designed to maintain a stable value.

Fund risks

Counterparty risk: The insolvency of any institutions providing services such as safekeeping of assets or acting as counterparty to derivatives or other instruments, may expose the Fund to financial loss.

Credit risk: Should the issuer of a fixed income security become unable to make income or capital payments, or their rating is downgraded, the value of that investment will fall. Fixed income securities that have a lower credit rating can pay a higher level of income and have an increased risk of default.

Derivative risk: This fund may undertake transactions in derivatives and forward transactions (both on exchange and over the counter (OTC)). These may include interest rate swaps and interest rate futures for the purposes of meeting the investment objective, protecting the risk to capital, duration and credit management, as well as for hedging. While the discerning use of derivatives can be beneficial, derivatives also involve specific risks. These risks relate specifically to market risk, management risk, credit risk, liquidity risk, the risk of mispricing or improper valuation of derivatives and the risk that derivatives may not correlate perfectly with underlying assets, interest rates and indices. The use of derivative instruments may from time to time alter the economic exposure of the fund causing it to deviate significantly from the performance of the market as a whole. The use of these derivatives will be within the parameters allowed for linked funds by the Financial Conduct Authority and Prudential Regulation Authority.

EPM techniques risk: The Fund may engage in EPM techniques including holdings of derivative instruments. Whilst intended to reduce risk, the use of these instruments may expose the Fund to increased price volatility.

Emerging markets risk: Investing in Emerging Markets may provide the potential for greater rewards but carries greater risk due to the possibility of high volatility, low liquidity, currency fluctuations, the adverse effect of social, political and economic instability, weak supervisory structures and accounting standards.

Exchange rate risk: Changes in currency exchange rates may affect the value of your investment.

Fund investing in funds risk: The Fund is valued using the latest available price for each underlying investment, however it may not fully reflect changing stockmarket conditions and the Fund may apply a 'fair value price' to all or part of its portfolio to mitigate this risk. In extreme liquidity conditions, redemptions in the underlying investments, and/or the Fund itself, may be deferred or suspended.

Interest rate risk: Fixed interest securities are particularly affected by trends in interest rates and inflation. If interest rates go up, the value of capital may fall, and vice versa. Inflation will also decrease the real value of capital. Unlike the income from a single fixed interest security, the level of income (yield) from a fund is not fixed and may go up and down. Bond yields (and as a consequence bond prices) are determined by market perception as to the appropriate level of yields given the economic background.

Investment risk: The value of investments and any income from them may go down as well as up and is not guaranteed. Investors may not get back the amount invested.

Liquidity and dealing risk: The Fund invests indirectly in assets that may at times be difficult to value, harder to sell, or sell at a fair price. This means that there may be occasions when you experience a delay in being able to deal in the Fund, or receive less than may otherwise be expected when selling your investment.

Liquidity risk: In difficult market conditions the value of certain fund investments may be difficult to value and harder to sell, or sell at a fair price, resulting in unpredictable falls in the value of your holding.





Share class fees and charges					
Share class	ISIN	Fee	Minimum investment		
M Acc GBP	GB00BD8RSJ84	0.600%	£10,000		
M Inc GBP	GB00BD8RSH60	0.600%	£10,000		
Z Acc GBP	GB00BMCTC243	0.400%	£15,000,000		

Further information



Further information on this fund, including commentaries and reports, can be found in the Funds section of www.rlam.com as appropriate to your investor type and location.

Contact details

Private Investors

For enquiries and dealing: Telephone +44 34 5604 0404

Intermediaries

For enquiries: Telephone +44 20 3272 5950

Email: BDSupport@rlam.co.uk

Institutional Investors

For enquiries: Telephone +44 20 7506 6500

Email: Institutional@rlam.co.uk

Head Office

Royal London Asset Management Limited 80 Fenchurch Street London UK EC3M 4BY

Telephone +44 20 7506 6500

Telephone calls may be recorded. For further information please see the privacy policy at https://www.rlam.com

Important information

This is a financial promotion and is not investment advice.

Telephone calls may be recorded. For further information please see the Privacy Policy at www.rlam.com.

Issued in June 2024 by Royal London Asset Management Limited, 80 Fenchurch Street, London EC3M 4BY. Authorised and regulated by the Financial Conduct Authority, firm reference number 141665. A subsidiary of The Royal London Mutual Insurance Society Limited.

The Fund is a sub-fund of Royal London Multi-Asset Funds ICVC, an open-ended investment company with variable capital with segregated liability between sub-funds, incorporated in England and Wales under registered number IC001058.

The Company is a non-UCITS retail scheme. The Authorised Corporate Director (ACD) is Royal London Unit Trust Managers Limited, authorised and regulated by the Financial Conduct Authority, with firm reference number 144037.

For more information on the fund or the risks of investing, please refer to the Prospectus or Non-UCITS retail scheme Key Investor Information Document (NURS KII Document), available via the relevant Fund Information page on www.rlam.com.

The portfolio has no index as a comparison.

Source: Royal London Asset Management as at 31 May 2024 unless otherwise stated.