PASSIVE

IUCS

iShares S&P 500 Consumer Staples Sector UCITS ETF U.S. Dollar (Accumulating) iShares V plc





Performance, Portfolio Breakdowns and Net Asset information as at: 31-Jul-2024. All other data as at 08-Aug-2024. This document is marketing material. For Investors in the UK. Investors should read the KIID/PRIIPs document and prospectus prior to investing,

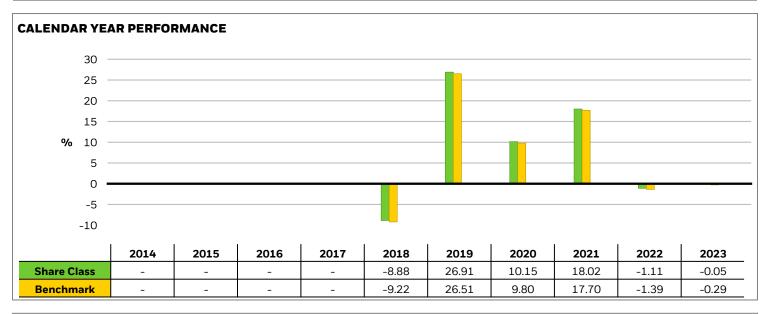
and should refer to the prospectus for the funds full list of risks.

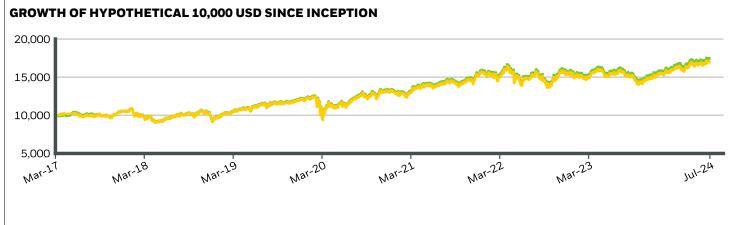
FUND OVERVIEW PRODUCT INFORMATION The Fund seeks to track the performance of an index composed of U.S. Consumer Staples **ISIN :** IE00B40B8R38 Sector companies as defined by the Global Industry Classification Standard (GICS) Share Class Launch Date: 20-Mar-2017 **KEY BENEFITS** Share Class Currency : USD The Fund provides diversified exposure to U.S. companies 1. Total Expense Ratio: 0.15% The Fund provides direct investment in leading U.S. companies 2. Use of Income : Accumulating The Fund provides single country exposure with a focus on stocks within a specific 3. Net Assets of Share Class (M): 501.16 USD sector **KEY FACTS RISK INDICATOR** Asset Class : Equity Benchmark : S&P 500 Capped 35/20 Consumer Lower Risk **Higher Risk** Staples Index Potentially Lower Rewards Potentially Higher Rewards Fund Launch Date: 20-Mar-2017 Net Assets of Fund (M): 501.16 USD SFDR Classification : Other 2 3 4 5 1 6 7 Domicile : Ireland CAPITAL AT RISK: The value of investments and the income from them can fall as well as rise Methodology: Replicated and are not guaranteed. Investors may not get back the amount originally invested. Issuing Company: iShares V plc **KEY RISKS:** Product Structure : Physical Investment risk is concentrated in specific sectors, countries, currencies or companies. ISA Eligibility : Yes This means the Fund is more sensitive to any localised economic, market, political, sustainability-related or regulatory events. SIPP Available : Yes The value of equities and equity-related securities can be affected by daily stock market UK Reporting Status : Yes movements. Other influential factors include political, economic news, company earnings and significant corporate events. **PORTFOLIO CHARACTERISTICS** Counterparty Risk: The insolvency of any institutions providing services such as Price to Book Ratio: 5.50x safekeeping of assets or acting as counterparty to derivatives or other instruments, may Price to Earnings Ratio: 25.39x expose the Share Class to financial loss. 3y Beta: 1.00 Number of Holdings: 38

iShares S&P 500 Consumer Staples Sector UCITS ETF U.S. Dollar (Accumulating)



iShares V plc





CI	CUMULATIVE & ANNUALISED PERFORMANCE										
		CUMULATIVE (%)					ANNUALISED (% p.a.)				
		1m	3m	6m	YTD	ly	Зу	5у	Since Inception		
	Share Class	1.90	4.12	9.11	10.76	7.33	6.36	8.76	7.76		
	Benchmark	1.88	4.04	8.96	10.59	7.05	6.08	8.45	7.44		

The figures shown relate to past performance. Past performance is not a reliable indicator of current or future performance and should not be the sole factor of consideration when selecting a product or strategy. Share Class and Benchmark performance displayed in USD, hedged share class benchmark performance is displayed in USD. Performance is shown on a Net Asset Value (NAV) basis, with gross income reinvested where applicable. The return of your investment may increase or decrease as a result of currency fluctuations if your investment is made in a currency other than that used in the past performance calculation. Source: BlackRock

Benchmark

ass iShares S&P 500 Consumer Staples Sector UCITS ETF U.S. Dollar (Accumulating)

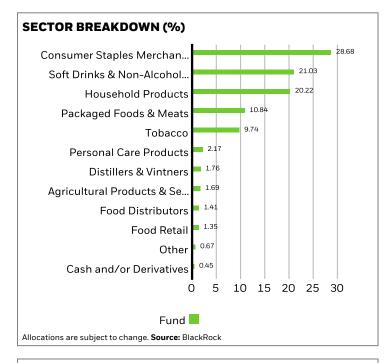
S&P 500 Capped 35/20 Consumer Staples Index

iShares S&P 500 Consumer Staples Sector UCITS ETF U.S. Dollar (Accumulating) iShares V plc



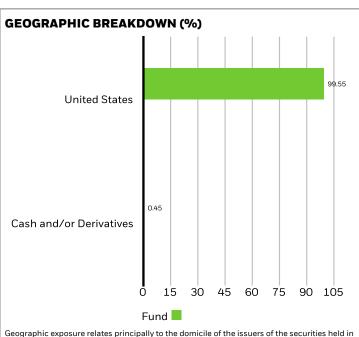
TOP 10 HOLDINGS (%)

PROCTER & GAMBLE	14.03%	
COSTCO WHOLESALE CORP	13.48%	
WALMART INC	10.84%	
COCA-COLA	9.57%	
PEPSICO INC	8.78%	
PHILIP MORRIS INTERNATIONAL INC	6.62%	
MONDELEZ INTERNATIONAL INC CLASS A	3.39%	
ALTRIA GROUP INC	3.11%	
COLGATE-PALMOLIVE	3.01%	
TARGET CORP	2.57%	
Total of Portfolio	75.40%	
Holdings are subject to change.		



TRADING INFORMATION

Exchange	London Stock Exchange	London Stock Exchange	Deutsche Boerse Xetra					
Ticker	IUCS	ICSU	2B7D					
Bloomberg Ticker	IUCS LN	ICSU LN	2B7D GY					
RIC	IUCS.L	ICSU.L	2B7D.DE					
SEDOL	B40B8R3	B45LGD0	BYXYWZ5					
Listing Currency	USD	GBP	EUR					
This product Exchange	s product is also listed on: Bolsa Mexicana De Valores,SIX Swiss change							



Geographic exposure relates principally to the domicile of the issuers of the securities held in the product, added together and then expressed as a percentage of the product's total holdings. However, in some instances it can reflect the location where the issuer of the securities carries out much of their business.

MARKET CAPITALISATION (%)

Exposure breakdowns data is unavailable at this time.



GLOSSARY

SFDR Classification: Article 8: Products that promote environmental or social characteristics and promote good governance practices. **Article 9:** Products that have sustainable investments as an objective and follow good governance practices. **Other:** Products that do not meet the criteria to be classified as Article 8 or 9.

Price to Earnings: A valuation ratio of a company's current share price compared to its per-share earnings in the current forecast year, calculated as current share price divided by current earnings per share.

IMPORTANT INFORMATION:

In the UK and Non-European Economic Area (EEA) countries: This is issued by BlackRock Advisors (UK) Limited, which is authorised and regulated by the Financial Conduct Authority. Registered office: 12 Throgmorton Avenue, London, EC2N 2DL, Tel: +44 (0)20 7743 3000. Registered in England and Wales No. 00796793. For your protection, calls are usually recorded. Please refer to the Financial Conduct Authority website for a list of authorised activities conducted by BlackRock.

iShares plc, iShares II plc, iShares III plc, iShares IV plc, iShares V plc, iShares VI plc and iShares VII plc (together 'the Companies') are open-ended investment companies with variable capital having segregated liability between their funds organised under the laws of Ireland and authorised by the Central Bank of Ireland.

Further information about the Fund and the Share Class, such as details of the key underlying investments of the Share Class and share prices, is available on the iShares website at www.ishares.com or by calling +44 (0)845 357 7000 or from your broker or financial adviser. The indicative intra-day net asset value of the Share Class is available at http://deutsche-boerse.com and/or http://www.reuters.com. A UCITS ETF's units / shares that have been acquired on the secondary market cannot usually be sold directly back to the UCITS ETF itself. Investors who are not Authorised Participants must buy and sell shares on a secondary market with the assistance of an intermediary (e.g. a stockbroker) and may incur fees and additional taxes in doing so. In addition, as the market price at which the Shares are traded on the secondary market may differ from the Net Asset Value per Share, investors may pay more than the then current Net Asset Value per Share when buying shares and may receive less than the current Net Asset Value per Share when selling them.

For investors in the UK: This document is marketing material. This document is intended for information purposes only and does not constitute investment advice or an offer to sell or a solicitation of an offer to buy the products described within and no steps may be taken which would constitute or result in a public offering in the UK. This document is strictly confidential and may not be distributed without authorisation from BlackRock Advisors (UK) Limited. Any decision to invest must be based solely on the information contained in the Prospectus, Base Prospectus, Key Investor Information Document, Key Information Document and the latest half-yearly report and unaudited accounts and/or annual report and audited accounts which are available at www.ishares.com in English. Investors should read the specific risks in the Key Investor Information Document the Prospectus and the Base Prospectus. BlackRock may terminate marketing at any time.

Capital at risk: Past performance is not a reliable indicator of current or future results and should not be the sole factor of consideration when selecting a product or strategy. Changes in the rates of exchange between currencies may cause the value of investments to diminish or increase. Fluctuation may be particularly marked in the case of a higher volatility fund and the value of an investment may fall suddenly and substantially. Levels and basis of taxation may change from time to time. BlackRock has not considered the suitability of this investment against your individual needs and risk tolerance. The data displayed provides summary information. Investment should be made on the basis of the relevant Prospectus which is available from the manager. The products mentioned in this document are intended for information purposes only and do not constitute investment advice or an offer to sell or a solicitation of an offer to buy the securities described within. This document may not be distributed without authorisation from BlackRock.

Restricted Investors: This document is not, and under no circumstances is to be construed as an advertisement or any other step in furtherance of a public offering of shares in the United States or Canada. This document is not aimed at persons who are resident in the United States, Canada or any province or territory thereof, where the companies/securities are not authorised or registered for distribution and where no prospectus has been filed with any securities commission or regulatory authority. The companies/securities may not be acquired or owned by, or acquired with the assets of, an ERISA Plan.

The Index is a product of S&P Dow Jones Indices LLC, a division of S&P Global, or its affiliates ("SPDJI") and has been licensed for use by BlackRock. Standard & Poor's[®] and S&P[®] are registered trademarks of Standard & Poor's Financial Services LLC, a division of S&P Global ("S&P"); Dow Jones[®] is a registered trademark of Dow Jones Trademark Holdings LLC ("Dow Jones"); and these trademarks have been licensed for use by SPDJI and sublicensed for certain purposes by BlackRock. The iShares ETF is not sponsored, endorsed, sold or promoted by SPDJI, Dow Jones, S&P, their respective affiliates, and none of such parties make any representation regarding the advisability of investing in such product(s) nor do they have any liability for any errors, omissions, or interruptions of the Index.

Any research in this document has been procured and may have been acted on by BlackRock for its own purpose. The results of such research are being made available only incidentally. The views expressed do not constitute investment or any other advice and are subject to change. They do not necessarily reflect the views of any company in the BlackRock Group or any part thereof and no assurances are made as to their accuracy.

© 2024 BlackRock, Inc. All Rights reserved. BLACKROCK, BLACKROCK SOLUTIONS and iSHARES are trademarks of BlackRock, Inc. or its subsidiaries in the United States and elsewhere. All other trademarks are those of their respective owners.